

journal of management and economies research



Cilt/Volume: 21 Sayı/Issue: 3 Eylül/September 2023 ss./pp. 238-252 R. Manisa, S. Sarı http://dx.doi.org/10.11611/yead.1335927

THE ROLE OF PERCEIVED QUALITY, CUSTOMER SATISFACTION AND BRAND PARITY IN DEVELOPING BRAND LOYALTY IN GLOBAL E-COMMERCE SITES¹

Rabia MANİSA*



Asst. Prof. Sema SARI (Ph.D.)**



ABSTRACT

E-commerce has changed shopping habits and increased the competition of businesses while expanding consumers' options. Therefore, e-commerce businesses have begun to actively seek ways to increase brand loyalty in order to survive and differentiate themselves in a highly competitive environment. In this context, this study investigates the role of perceived quality, customer satisfaction, and brand parity in cultivating brand loyalty within the realm of global e-commerce. In this study, an online survey has been conducted on the customers of Amazon, Global JD (JoyBuy) and Aliexpress ecommerce sites. SPSS 25 program was used for validity, reliability and frequency analysis in the research, and the AMOS 21 software was utilized to assess the structural soundness of the scales and conduct confirmatory factor analysis. The findings suggest that customer satisfaction and brand parity positively affect brand loyalty. In addition, the empirical evidences have revealed a favorable impact of perceived quality on customer satisfaction.

Keywords: E-Commerce, Brand Loyalty, Perceived Quality, Brand Parity, Customer Satisfaction.

JEL Codes: D91, E71, M31, L81, M39.

1. INTRODUCTION

The rapid development of computers, telecommunications and technology has enabled the development and progress of the Internet. With the development of internet technologies, electronic commerce has also gained momentum (Doğanlar, 2016: 1). Businesses taking advantage of this opportunity have started to integrate their marketing strategies and methods into the digital platforms that made e-commerce a part of lives (Aliji, 2016: 1).

With the transition of commerce to electronic commerce by changing its dimension, the concept of brand has gained importance in electronic commerce (Doğanlar, 2016: 2). Since brands are the

: 25 Eylül / September 2023

Makale Geçmişi/Article History

Kabul Tarihi / Acceptance Date

Başvuru Tarihi / Date of Application : 1 Temmuz / July 2023

Düzeltme Tarihi / Revision Date : 20 Ağustos / August 2023 238

¹ This article is derived from first author's master's thesis.

^{*} International Trade Specialist, Burdur Mehmet Akif Ersoy University, Institute of Social Sciences, Department of Customs Business Administration, Burdur/ Türkiye, E-mail: rabiamanisa@outlook.com

^{**} Burdur Mehmet Akif Ersoy University, Bucak Zeliha Tolunay School of Applied Technology and Business Administration, Customs Business Administration, Burdur/ Türkiye, E-mail: sari.sema@hotmail.com.

<u>Yönetim ve Ekonomi Araştırmaları Dergisi / Journal of Management and Economics Research</u>
Cilt/Volume: 21 Sayı/Issue: 3 Eylül/September 2023 ss./pp. 238-252
R. Manisa, S. Sarı http://dx.doi.org/10.11611/yead.1335927

symbols, shapes, signatures or all other items that define the products and services of manufacturers or sellers to enable them to distinguish from the products and services of their competitors, it is a one of the. Most important concepts for consumers during shopping (Tek, 1999: 356). Furthermore, as the brand reflects a mental process, it distinguishes both the business and the products from other competitors in the eyes of consumers. The brand is the guarantee of a mutual agreement and quality between the company and the customer. A strong brand is recognizable, creates preference and is an element of prestige (Perry and Wisnom, 2004: 12). It also enables consumers to recognize and repurchase the product and service (Pira et al., 2005: 62).

For the e-commerce companies, the importance of establishing long-term relationships with consumers is increasing day by day. Because of this situation, companies aim to create customer satisfaction. Businesses need to maintain their profitability in order to be successful and maintain their success. The ability of businesses to ensure their profitability continuously depends on customer satisfaction (Odabaşı, 2010: 14). One of the most important factors affecting customer satisfaction is quality. From the consumer's perspective, it can be posited that perceived quality exerts a direct influence on overall satisfaction. In this case, with the increase in perceived quality, customer satisfaction also increases at the same level (Yu et al., 2005).

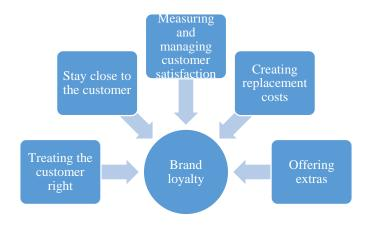
Since there are many e-commerce sites among consumers' alternatives, consumers can easily switch to alternative websites for any reason (Bhatti et al., 2000). Therefore, brand loyalty holds significant importance in the context of e-commerce (Bhaskar and Kumar, 2016: 1661).

2. BRAND LOYALTY

Loyalty is defined as always preferring the same product or the same company, increasing the continuity of the buyer (Biçer and Şahin, 2020: 135). Brand loyalty can be defined as the extent to which consumers develop a sense of emotional attachment and affinity towards a specific brand (Aaker, 2015). Conversely, brand loyalty is exemplified by customers engaging in repeat purchases of a particular brand, extending beyond a single transaction to subsequent occasions, and displaying a continuous buying behavior with that brand (Kurutaç, 2019: 22).

Brand loyalty is at the core of the value of brands. Hence, efforts on developing brand loyalty focus on stabilizing the relationship between the consumer and the brand over time (Aaker, 2020: 22). Brand loyalty emerges as an outcome of the cognitive evaluation conducted by consumers regarding the distinctive attributes of a brand (Mellens vd., 1996).

Figure 1. Creating and Maintaining Brand Loyalty



References: Aaker, 2009: 69

According to Aaker (2009), creating and maintaining brand loyalty includes five main elements that require mutual communication with the consumer. In order to implement such strategy, the education levels of institutions and individuals serving under the auspices of the brand and their consistent communication activities with each other are very important. While elements such as correct behavior and staying close to the consumer are applied by the organizations, on the other hand, the elements of measuring and managing the customer's satisfaction are also observed. Finally, it is aimed to increase and maintain brand loyalty by creating replacement costs for the customer and offering extras to the customer (Coşkun, 2014: 74).

Along with the changing order, shopping habits have gained a different dimension. This situation has caused customers to switch to electronic media (Aliji, 2016). When customers buy products, they first decide which e-commerce site to use. In order to continue using their preferred e-commerce site, consumers should assume that site will provide more benefits than their alternatives (Wen et al., 2014). If consumers cannot benefit from the website sufficiently, they may switch to alternative websites as there are many alternative ones for them (Cao et al., 2005). Therefore, brand loyalty is very important in e-commerce (Bhaskar and Kumar, 2016).

3. BRAND PARITY

Brand owners ensure brand differentiation by implementing strategies that result in a unique brand experience for customers. One of the prerequisites for a unique brand experience is brand differentiation. Current research in brand management shows that brand parity is found in many product categories, despite the intense efforts of brand owners to achieve brand differentiation (Rahman, 2014: 2).

When consumers see a significant resemblance between prominent brand alternatives within a product, they experience perceived brand parity. If consumers find great similarities in a product in the same category, brand parity is accepted high. On the other hand, brand parity is low if consumers find more differences between products in the same category (Iyer and Muncy, 2005: 222).

The investigation conducted by Iyer and Muncy (2005) uncovered that brand parity assumes a moderating function in the connections between brand loyalty and both brand satisfaction and service quality. Conversely, Ilicali et al. (2016) discovered, in a recent study, that perceived brand parity, service quality, and brand satisfaction did not show a moderator effect on brand loyalty.

4. PERCEIVED QUALITY

Perceived quality is consumers' perceptions and feelings towards the brand which are about goals, differences and expectations (Samsunlu and Baş, 2016). Perceived quality depends on the individual's evaluation of product features (Saleem et al., 2015) and is among the most important reasons for purchasing (Samsunlu and Baş, 2016). In terms of online brand communication, perceived quality is the ability of individuals to fulfill their wishes (Brogi et al., 2013). Perceived quality both encourages the consumer to buy a product and imposes its superiority over the overall product (Aaker and Jacobson, 1994).

Perceived quality is consumers' perceptions and feelings towards the brand regarding goals, differences, and expectations from the brand. It shows the value consumers place on the product. For that reason, perceived quality is among the most important reasons for purchasing (Samsunlu and Baş, 2016: 344).

Perceived quality refers to the degree to which the product aligns with consumers' expectations and requirements. The rate of meeting consumer expectations varies among consumers. Yu et al. (2005) concluded that perceived quality directly and positively affects customer satisfaction. In other words, if the perceived quality is in the same direction as the demands of the consumers, customer satisfaction increases (Başanbaş, 2013: 5-6). Hence, the impact of perceived quality on brand loyalty is widely acknowledged in the literature, as demonstrated by the research findings of various studies (Alhaddad, 2015; Biedenbach and Marell, 2009).

5. CUSTOMER SATISFACTION

Positive thoughts after the goods and services purchased by people constitute customer satisfaction. While satisfied consumers continue to purchase goods and services, they also share their experiences about businesses with others. Businesses need to pay more and more attention to customer satisfaction in order to reach more customers through word of mouth advertising. In this context, it holds significant importance for businesses to ascertain the desires and preferences of their customers. If the desires and expectations of the consumers are determined correctly, products and services can be offered in line with their expectations. This ensures both customer loyalty and customer satisfaction (Sandıkçı, 2007: 63). According to Bowen and Chen (2001), customer satisfaction brings customer loyalty. Hence customer loyalty and customer satisfaction are closely related with each other (Billi & Özkul, 2015).

When customers are satisfied, customer loyalty emerges. Satisfied customers, on the other hand, purchase more products (Çatı and Koçoğlu, 2008:168). In their study, Chen and Chang (2006) discovered a strong and positive correlation between customer satisfaction and customer loyalty. Similar findings were emphasized by Yu et al. (2005), who established a notable correlation between customer satisfaction, customer loyalty and service quality.

6. METHODOLOGY

6.1. Subject and Purpose of the Research

E-commerce has garnered significance and undergone growth due to the swift advancements in technology and the widespread adoption of internet usage. With the development of e-commerce, the concept of brand has gained even more importance. Because in e-commerce sites, it is possible for consumers to reach a wider range of products and brands, as well as for businesses to reach a wider consumer base. While businesses gain the advantage of reaching new customers, they also face the risk of losing their existing customers. This situation has revealed the importance of businesses to know their target audience better and to develop strategies for this and to work towards increasing their loyal customers. For this purpose, in this study, the role of perceived quality, customer satisfaction and brand parity at the point of improving consumers' loyalty to the brand has been investigated.

6.2. Research Method

Consumers shopping from Amazon, JoyBuy (JD.com) and Aliexpress sites constitute the population of the research. Cohen et al. (2007: 104) emphasize that if the population size is over 1,000,000, a sample size of 384 participants for a survey is sufficient to understand the target population (Cohen et al., 2007: 104). In this study, 732 people reached through an online survey, and those who did not shop from the relevant e-commerce sites were excluded from the research. Ten questionnaires that were not filled properly were removed from the questionnaires and 395 questionnaires were analyzed as a result.

In order to obtain the data, an online questionnaire was prepared in a 5-point likert format. Questions in the first section of the questionnaire consisted of two sub-parts, 16 statements measuring brand parity, perceived quality, customer satisfaction and customer loyalty, and 9 statements consisting of demographic variables and general questions. The three-item customer satisfaction scale used in the research has been adapted from the study of Zerenler and Öğüt (2007), the five-item brand parity scale (α = 0.77) has been adapted from the study of Iyer and Muncy (2005), the perceived quality scale (α = 0.87) has been adapted Roy et al. (2018) and the brand loyalty scale (α = 0.78) has been adapted from the study of Marangoz and Akyıldız (2007).

6.3. Research Model and Hypotheses



Figure 2. Model of the Study

H₁: Perceived quality has a positive effect on brand loyalty.

H₂: Customer satisfaction has a positive effect on brand loyalty.

H₃: Brand parity has a positive effect on brand loyalty.

H₄: Perceived quality has a positive effect on customer satisfaction.

H₅: Perceived quality has a positive effect on brand parity.

6.4. Research Findings

Table 1. Socio-Demographic Findings Table

			Frequency	Percent	Cumulative Percent
Gender		Male	168	42.5	42.5
		Female	227	57.5	100.0
		Total	395	100.0	
Birth	Year	1965-1979	41	10.4	10.4
Range		1980-1999	287	72.7	83.0
		2000 and Later	67	17.0	100.0
		Total	395	100.0	
Education	onal	Primary Education	1	0.3	0.3
Status		Secondary Education	9	2.3	43.5
		High School	73	18.5	64.6
		Bachelor's Degree	58	14.7	83.0
		Undergraduate	171	43.3	85.3
		Postgraduate	83	21.0	100.0
		Total	395	100.0	
Job		Unemployed	27	6.8	6.8
		Housewife	39	9.9	16.7
		Business owner	63	15.9	32.7
		Student	99	25.1	57.7
		Employee	167	42,3	100.0

Total 395 100.0

The socio-demographic findings of the study are presented in Table 1. The table reveals that although the majority of participants are women, a notable portion of the sample comprises individuals born between 1980 and 1999. Furthermore, it is observed that nearly half of the participants possess undergraduate degrees and are employed.

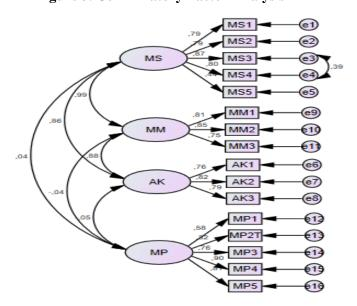


Figure 3. Confirmatory Factor Analysis²

Factors were tested by DFA using the AMOS 21 program. After providing the normal distribution of the data in the SPSS 25 program, the Maximum Likelihood calculation method was used. The model for confirmatory factor analysis is given in Figure 3.

	Perfect Fit Criterion	Good Fit Criterion	Values	References
X ² /SD	0-3	3-5	3.468	Meydan ve Şeşen, 2015
RMSEA	0.00≤ RMSEA ≤0.05	0.05≤ RMSEA ≤0.10	0.079	Doğan, 2015
CFI	0.95≤ CFI ≤1.00	0.90≤ CFI ≤0.95	0.937	Akkuş, 2019
GFI	0.95≤ GFI ≤1.00	0.90≤ GFI ≤0.95	0.909	Waltz vd., 2010
AGFI	0.95≤ AGFI ≤1.00	0.85≤ AGFI ≤0.90	0.872	Çapık, 2014

Table 2. Confirmatory Factor Analysis Fit Indices

The goodness of fit values obtained for the factor structures as a result of the confirmatory factor analysis are given in Table 2. As a result of confirmatory factor analysis, the relationship between the variables is statistically significant. According to the confirmatory factor analysis results, goodness of fit values (X/sd:3.468, CFI:0.93, RMSEA:0.079, GFI:0.90, AGFI:0.87) show that the proposed four-factor model is compatible with the data.

Table 3. Factor Loads Obtained from Confirmatory Factor Analysis

Yönetim ve Ekonomi Araştırmaları Dergisi / Journal of Management and Economics Research

² The abbreviations are defined as "MS: Brand Loyalty, MM: Customer Satisfaction, AK: Perceived Quality, MP: Brand Parity".

Factors	Items	Factor Loads	p Values	
	AK1	0.757	-	
Perceived -	AK2	0.820	***	
Quality -	AK3	0.875	***	
	MS1	0.794	-	
_	MS2	0.785	***	
Brand -	MS3	0.867	***	
Loyalty –	MS4	0.797	***	
_	MS5	0.444	***	
G 4	MM1	0.809	-	
Customer — Satisfaction —	MM2	0.847	***	
Saustaction –	MM3	0.751	***	
	MB1	0.581	-	
_	MB2*	0.319	***	
Brand -	MB3	0.756	***	
Parity –	MB4	0.901	***	
_	MB5	0.808	***	

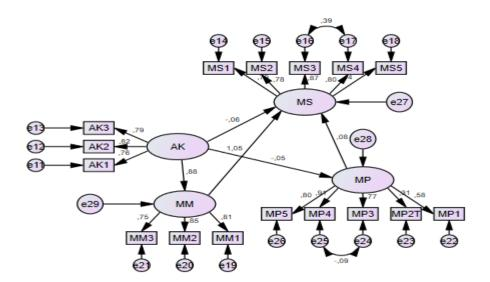
Factor loadings for each factor are given in Table 3. As seen in the table, factor loads vary between 0.319 and 0.901. According to Harrington (2009), factor loads should not be below 0.30.

Table 4. Reliability Analysis

Scales	Cronbach's Alpha
Reliability Coefficient of the Study	0.827
Perceived Quality	0.830
Brand Loyalty	0.839
Customer Satisfaction	0.841
Brand Parity	0.801

Cronbach's Alpha values, which were found to be in the range of 0.80 - 1.00 as a result of the reliability analysis, indicate that the study has a high level of reliability (Table 4).

Figure 4. Path Analysis



The path analysis model of the study is given in Figure 4.

Table 5. Path Analysis Results and Fit Indices

Effect	Estimation (β)	Standard Error	t	р	Result
AK → MS	-0.059	0.106	-0.524	0.600	Not Accepted
MM → MS	1.127	0.134	8.389	***	Accepted
MB → MS	0.079	0.027	2.769	0.006	Accepted
$AK \rightarrow MM$	0.880	0.055	14.113	***	Accepted
AK → MB	-0.050	0.057	-0.875	0.381	Not Accepted

Fit Indices:

χ2/df:3.465, RMSEA:0.079, GFI:0.909, AGFI:0.872, CFI: 0.937

To evaluate the appropriateness of the established structural equation model, fit indices were employed. Fit indices were obtained as RMSEA: 0.079, CFI: 0.937, GFI: 0.909, AGFI: 0.872, and CMIN/df: 3.465. These results show that the established model is suitable.

In line with these results, it has been determined that customer satisfaction affects brand loyalty (β = 0.1127, p<0.01), brand parity affects brand loyalty (β = 0.079, p<0.01) and perceived quality affects customer satisfaction (β = 0.880, p<0.01) in a meaningful and positive way. On the other hand, it is seen that the effect of perceived quality on brand loyalty (β = -0.059, p= 0.600) and brand parity (β = -0.050, p= 0.381) is not significant.

7. CONCLUSION AND SUGGESTIONS

With the development and spread of e-commerce sites, individuals using these sites have also increased. The increase in consumers' online alternatives has caused businesses to enter into a tough competition. This situation has pushed businesses to maintain their existing customers and gain new customers by increasing their quality and ensuring customer satisfaction. In this context, to establish brand loyalty, it is important to take into account factors like customer satisfaction, perceived quality, and brand parity. This study aimed to examine the interrelationships and impact levels of these elements on brand loyalty among customers of global e-commerce platforms. These four elements were comprehensively elucidated within a unified model framework.

In the study, when perceived quality and brand loyalty are examined by ignoring other factors (customer satisfaction, brand similarity), a significant relationship is detected, but when other variables are included in the model, there is no significant relationship between these two factors. Therefore, the impact forces of other elements may weaken the relationship between these two variables. However, a recent study by Alhaddad (2015) suggested a significant influence of perceived quality on brand loyalty, while Biedenbach and Marell (2009) emphasized that perceived quality serves as the primary antecedent of brand loyalty. Many studies in the literature show that there is a positive relationship between perceived quality and brand loyalty. (Akoğlu and Özbek, 2021; Atulkar, 2020; Shanahan et al., 2019: Nguyen et al. 2011).

Numerous studies provide sufficient evidence of the connection between customer satisfaction and brand loyalty. As an example, Chen and Chang (2006) discovered a substantial and positive correlation between customer satisfaction and customer loyalty in their empirical investigation. In a similar vein, Yu et al. (2005) concluded that a noteworthy association exists between customer satisfaction, customer loyalty and service quality. In the literature, multiple studies have likewise identified a positive correlation between customer satisfaction and customer loyalty (Başer vd., 2015; Yulisetiorini, 2015; Feng ve Yanru, 2013; Faullant vd., 2008; Marangoz ve Akyıldız, 2007; Yoon ve Uysal, 2005, Szymanski ve Henard, 2001; Coyne, 1989). In this study, a significant and positive relationship was found between customer satisfaction and brand loyalty, supporting the literature.

The research conducted by Iyer and Muncy (2005) revealed that perceived high and low brand parity played a moderate role in the associations between brand loyalty and both brand satisfaction and service quality. Conversely, Ilicali et al. (2016) found no evidence of a moderate effect of perceived brand parity, service quality, and brand satisfaction on brand loyalty. The findings from the model developed in this study indicated a significant impact of brand parity on brand loyalty, while perceived quality did not show a significant effect on brand parity.

Yu et al. (2005); Tukiran et al. (2020); Othman et al. (2017); Hsu (2006); Park and Kim (2006); Kuo (2003) concluded that perceived quality directly and positively affects customer satisfaction.

Similar findings were obtained in the present study, demonstrating a significant and positive influence of perceived quality on customer satisfaction.

In summary, based on the outcomes of the model, it was established that customer satisfaction and brand parity exert a meaningful and positive influence on brand loyalty, while perceived quality significantly impacts customer satisfaction. Nevertheless, the analysis indicated that perceived quality does not exert a significant influence on neither brand loyalty nor brand parity.

Within the existing literature, the factors influencing brand loyalty typically encompass elements such as price, satisfaction, promotion, trust, perceived risk, perceived value, image, and perceived quality. Therefore, it is advisable to explore additional factors that could potentially influence these four brand elements in relation to brand loyalty and compare them with the findings obtained in this study. This study was conducted on three different e-commerce sites (Amazon, Joybuy and Aliexpress). Conducting studies on the connections between perceived quality, brand loyalty, customer satisfaction, and brand parity in different sectors or on e-commerce platforms would be advantageous for comparing the obtained results.

REFERENCES

- Aaker, D. A. ve Jacobson, R. (1994) "The Financial Information Content of Perceived Quality", Journal Of Marketing Research, 31(2): 191-201.
- Aaker, D. A. (2009) "Marka Değeri Yönetimi", Translator: Ender Orfanlı, Mediacat Yayın.
- Aaker, D. A. (2020) "Markalama Başarıya Ulaştıran 20 Temel İlke", Mediacat Yayın.
- Akkuş, A. (2019) "Developing a Scale to Measure Students' Attitudes Toward Science", International Journal Of Assessment Tools In Education, 6 (4): 706-720.
- Akoglu, H. E. ve Özbek, O. (2022) "The Effect of Brand Experiences on Brand Loyalty Through Perceived Quality and Brand Trust: a Study on Sports Consumers", Asia Pacific Journal of Marketing and Logistics, 34(10): 2130-2148.
- Alhaddad, A. (2015) "Perceived Quality, Brand Image and Brand Trust as Determinants of Brand Loyalty", Quest Journals Journal of Research in Business and Management, 3(4): 01-08.
- Aliji, F. (2016) "Dijital Pazarlama ve Marka Sadakati İlişkisi: Online Alışveriş Sitelerine Yönelik Bir İnceleme", Yüksek Lisans Tezi, Marmara Üniversitesi, Sosyal Bilimler Enstitüsü, İstanbul.
- Alpar, R. (2001) "Spor Bilimlerinde Uygulamalı İstatistik", Nobel Yayın.
- Atulkar, S. (2020) "Brand Trust and Brand Loyalty in Mall Shoppers", Marketing Intelligence and Planning, 38(5): 559-572.

- Başanbas, S. (2013) "Algılanan Kalite ile Müşteri Tatmini Arasındaki İlişki: Filtre Kullanıcıları Üzerine Yapılan Amprik Bir Çalışma", Akademik Bakış Dergisi, 34(1): 1-21.
- Başer, İ., Cintamür, İ. ve Arslan, F. (2015) "Examining the Effect of Brand Experience on Consumer Satisfaction, Brand Trust and Brand Loyalty", Marmara Üniversitesi İktisadi ve İdari Bilimler Dergisi, 37(2): 101-128.
- Bhaskar, P. P. ve Kumar, D. P. (2016) "Customer Loyalty on E-Commerce", International Journal of Management Research and Reviews, 6(12): 1661.
- Bhatti, N., Bouch, A. ve Kuchinsky, A. (2000) "Integrating User-Perceived Quality Into Web Server Design", Computer Networks, 33(1-6): 1-16.
- Biçer, Ö. ve Şahin, B. (2020) "Turistik Tüketicilerde Marka Aşkı ve Marka Sadakati: Otel Müşterileri Örneği", Tourism Academic Journal, 7(1): 133-147.
- Biedenbach, G. ve Marell, A. (2009) "The Impact of Customer Experience on Brand Equity in a Business-to-Business Services Setting", Journal of Brand Management, 17(6): 446–458.
- Bilgili, B. ve Özkul, E. (2015) "Brand Awareness, Brand Personality, Brand Loyalty and Consumer Satisfaction Relations in Brand Positioning Strategies (A Torku Brand Sample)", Journal of Global Strategic Management, 9 (2).
- Bowen, J. T. ve Chen, S. L. (2001) "The Relationship Between Customer Loyalty and Customer Satisfaction", International Journal of Contemporary Hospitality Management, 213-217.
- Brogi, S., Calabrese, A., Campisi, D., Capece, G., Costa, R. ve Pillo, F. D. (2013) "The Effects of Online Brand Communities on Brand Equity in the Luxury Fashion Industry", International Journal of Engineering Business Management Special Issue On Innovations in Fashion Industry, 1-9.
- Cao M., Zhang Q. ve Seydel J. (2005) "B2C E-Commerce Web Site Quality: An Empirical Examination", Industrial Management & Data Systems, 105 (5): 645-661.
- Chen, C.C. ve Chang, S.C. (2006) "Research on Customer Satisfaction: Take the Loan Market of the Taiwaness Region as an Examle", Journal of American Academy of Business, Cambridge, 9 (1): 197-201.
- Cohen, L., Manion, L. ve Morrison, K. (2007) "Research Methods in Education", Routledge, New York.
- Coşkun, A. N. (2014) "Marka Sadakatinin Tüketici Tutumları ve Davranışlarına Yansımaları: Hızlı Tüketim Ürünlerinde Marka Sadakati Oluşumu Üzerine Bir Araştırma", Doktora Tezi, İstanbul Üniversitesi, Sosyal Bilimler Enstitüsü, İstanbul.
- Coyne, K. (1989) "Beyond Service Fads Meaningful Strategies for the Real World", Sloan Management Review, 30: 9-76.

- Çapık, C. (2014) "İstatistiksel Güç Analizi ve Hemşirelik Araştırmalarında Kullanımı: Temel Bilgiler", Anadolu Hemşirelik ve Sağlık Bilimleri Dergisi, 17(4): 268-274.
- Çatı, K. ve Koçoğlu, C. M. (2008) "Müşteri Sadakatı ile Müşteri Tatmini Arasındaki İlişkiyi Belirlemeye Yönelik Bir Araştırma", The Journal of Selcuk University Social Sciences Institute, 167-188.
- Doğan, İ. (2015) "Farklı Veri Yapısı ve Örneklem Büyüklüklerinde Yapısal Eşitlik Modellerinin Geçerliği ve Güvenirliğinin Değerlendirilmesi", Doktora Tezi, Eskişehir Osmangazi Üniversitesi. Sağlık Bilimleri Enstitüsü, Eskişehir.
- Doğanlar, T. (2016) "Türkiye'de Elektronik Ticaret Pazarı ve Pazarın Gelişimi", İstanbul Ticaret Üniversitesi Dış Ticaret Enstitüsü, Working Paper Series. WPS NO/ 14 / 2016-01.
- Faullant, R., Matzler, K. ve Fuller, J. (2008) "The Impact of Satisfaction and Image on Loyalty: The Case of Alpine Ski Resorts", Managing Service Quality, 18(2): 163-178.
- Fenk, J. ve Yanru, H. (2013) "Study on the Relationships Among Customer Satisfaction, Brand Loyalty and Repurchase Intention", Journal of Theoretical and Applied Information Technology, 49(1): 180-186.
- Hsu. H. (2006) "An Empirical Study of Web Site Quality, Customer Value, and Customer Satisfaction Based One-Shop", The Business Review, 5(1): 190-193.
- Ilıcalı, İ. B., Yönet, Ö., Şahin, Ş. ve Suher, H. K. (2016) "Algılanan Marka Benzerliğinin; Marka Sadakatı, Marka Tatmini ve Servis Kalitesi ile Olan İlişkisi: Kargo Kategorisine Yönelik Bir Araştırma", Marmara Universitesi, Öneri, 295-319.
- Iyer, R. ve Muncy, J. A. (2005) "The Role of Brand Parity in Developing Loyal Customers", Journal of Advertising Research, 222-228.
- Kuo, Y. F. (2003) "A Study on Service Quality of Community Websites", Total Quality Management and Business Excellence, 14(4): 461-473.
- Kurutaç, H. (2019) "Satış Yöneticileri Gözünden Marka Sadakatı ve İzmir İli Gsm Sektörü Örneği", Yüksek Lisans Üniversitesi, Manisa Celal Bayar Üniversitesi, Sosyal Bilimler Üniversitesi, Manisa.
- Marangoz, M. ve Akyıldız, M. (2007) "Algılanan Şirket İmajı ve Müşteri Tatmininin Müşteri Sadakatine Etkileri", Journal of Administrative Sciences, 5(1): 194-218.
- Mellens, M., M.G.Dekimpe ve Steenkamp, J. B. (1996) "A Review Of Brand- Loyalty Measures in Marketing", Tijdschrift Voor Economie En Management, 4: 507-533.

- Meydan, C. M. ve Şeşen, H. (2015) "Yapısal Eşitlik Modellemesi Amos Uygulamaları", Detay Yayıncılık.
- Nguyen, T. D., Barrett, N. J. ve Miller, K. E. (2011) "Brand Loyalty in Emerging Markets", Marketing Intelligence & Planning, 29(3): 222-232.
- Odabaşı, Y. (2010) "Satısta ve Pazarlamada Müşteri İlişkileri Yönetimi", Sistem Yayıncılık.
- Othman, M., Kamarohim, N. ve Nizam, F. M. (2017) "Brand Credibility, Perceived Quality and Perceived Value: A Study of Customer Satisfaction", International Journal of Economics & Management, 11.
- Park, C. H. ve Kim, Y. G. (2006) "The Effect of Information Satisfaction and Relational Benefit of Consumers' Online Shopping Site Commitments", Journal of Electronic Commerce in Organizations, 4(1): 70-90.
- Perry, A. ve Wisnom, D. (2004) "Markanın DNA'sı, Essiz ve Dayanıklı Markalar Yaratmanın Kuralları", Mediacat Yayınları.
- Pira, A., Kocabaş, F. ve Yeniçeri, M. (2005) "Küresel Pazarda Marka Yönetimi ve Halkla İlişkiler", Dönence Basım ve Yayın Hizmetleri.
- Rahman, M. (2014) "Differentiated Brand Experience in Brand Parity Through Branded Branding Strategy", Journal of Strategic Marketing, 22(7): 1-13.
- Roy, S. K., Shekhar, V., Lassar, W. M. ve Chen, T. (2018) "Customer Engagement Behaviors: The Role of Service Convenience, Fairness and Quality" Journal of Retailing and Consumer Services, 44: 293-304.
- Saleem, S., Rahman, S. U. ve Umar, R. M. (2015) "Measuring Customer Based Beverage Brand Equity: Investigating the Relationship Between Perceived Quality, Brand Awareness, Brand Image, and Brand Loyalty", International Journal of Marketing Studies, 7(1), 66.
- Samsunlu, G. ve Baş, M. (2016) "Marka Değerinin Tüketici Satın Alma Tutumları Üzerine Etkisi ve Mcdonald's ve Burger King Üzerine Bir Araştırma", 15. Ulusal İşletmecilik Kongresi Bildiriler Kitabı, 341-351.
- Sandıkçı, M. (2007) "Müşteri Memnuniyeti Ölçülmesi ve Sandıklı Hüdai Kaplıcasında Bir Alan Araştırması", Afyon Kocatepe University Journal of Economics and Administrative Sciences, 9 (2): 39-53.
- Shanahan, T., Tran, T.P. ve Taylor, E.C. (2019) "Getting to Know You: Social Media Personalization as a Means of Enhancing Brand Loyalty and Perceived Quality", Journal of Retailing and Consumer Services, 47: 57-65.

- Szymanski, D.M. ve Henard, D.D. (2001) "Customer Satisfaction: A Meta-Analysis of the Empirical Evidence", Journal of the Academy of Marketing Science, 29 (1): 16-35.
- Tek, Ö. B. (1999) "Pazarlama İlkeleri: Global Yönetimsel Yaklaşım", Türkiye Uygulamaları, Beta Yayın.
- Tukiran, M., Tan, P. ve Sunaryo, W. (2021) "Obtaining Customer Satisfaction by Managing Customer Expectation, Customer Perceived Quality and Perceived Value", Uncertain Supply Chain Management, 9(2): 481-488.
- Waltz C.F., Strcikland O.L. ve Lenz E.R. (2010) "Measurement in Nursing and Health Research", New York: Springer Publishing Company, 176-8.
- Wen C., Prybutok V.R., Blankson C. ve Fang J. (2014) "The Role of E-Quality Within the Consumer Decision Making Process", International Journal of Operations & Production Management, 34 (12): 1506-1536.
- Yoon, Y. ve Uysal, M. (2005) "An Examination of the Effects of Motivation and Satisfaction on Destination Loyalty: A Structural Model", Tourism Management, 26 (1): 45-56.
- Yu, C. M. J., Wu, L. Y., Chiao, Y. C. ve Tai, H. S. (2005) "Perceived Quality, Customer Satisfaction, and Customer Loyalty: The Case of Lexus in Taiwan", Total Quality Management, 16 (6): 707-719.
- Yulisetiarini, D. (2016) "The Effect of Relationship Marketing towards Costumer Satisfaction and Customer Loyalty on Franchised Retails in East Java", Mediterranean Journal of Social Sciences, 7 (1): 333.
- Zerenler, M. ve Öğüt, A. (2007) "Sağlık Sektöründe Algılanan Hizmet Kalitesi ve Hastane Tercih Nedenleri Araştırması: Konya Örneği", The Journal of Selcuk University Social Sciences Institute, 18: 501-519.

KATKI ORANI / CONTRIBUTION RATE	AÇIKLAMA / EXPLANATION	KATKIDA BULUNANLAR / CONTRIBUTORS
Fikir veya Kavram / Idea or Notion	Araştırma hipotezini veya fikrini oluşturmak / Form the research hypothesis or idea	Rabia MANİSA Asst. Prof. Sema SARI (Ph.D.)
Tasarım / Design	Yöntemi, ölçeği ve deseni tasarlamak / Designing method, scale and pattern	Rabia MANİSA Asst. Prof. Sema SARI (Ph.D.)
Veri Toplama ve İşleme / Data Collecting and Processing	Verileri toplamak, düzenlenmek ve raporlamak / Collecting, organizing and reporting data	Rabia MANİSA Asst. Prof. Sema SARI (Ph.D.)
Tartışma ve Yorum / Discussion and Interpretation	Bulguların değerlendirilmesinde ve sonuçlandırılmasında sorumluluk almak / Taking responsibility in evaluating and finalizing the findings	Rabia MANİSA Asst. Prof. Sema SARI (Ph.D.)
Literatür Taraması / Literature Review	Çalışma için gerekli literatürü taramak / Review the literature required for the study	Rabia MANİSA Asst. Prof. Sema SARI (Ph.D.)

Hakem Değerlendirmesi: Dış bağımsız.

Çıkar Çatışması: Yazar çıkar çatışması bildirmemiştir.

Finansal Destek: Yazar bu çalışma için finansal destek almadığını beyan etmiştir.

Teşekkür: -

Peer-review: Externally peer-reviewed.

Conflict of Interest: The author has no conflict of interest to declare.

Grant Support: The author declared that this study has received no financial support.

Acknowledgement: -